

BAL BHARATI PUBLIC SCHOOL, SSTPP KHANDWA SUMMER HOLIDAY HOMEWORK WORKSHEET **CLASS – III (2025-26)**

Hi Superstars!

School's out and summer fun has begun! 🞉 but guess what? Your brain wants a little fun too! 🧠 🧎

To keep your thinking sharp and your creativity shining, I've prepared a **Summer Holiday Homework** worksheet just for you. It's packed with fun activities like reading, writing, puzzles, and a little bit of art and craft too! 🐑 🜗 🍐

Please complete the worksheet during the holidays and bring it back when school reopens.

Remember: Do a little at a time, have fun with it, and make it colorful and creative! Enjoy your summer – relax, play, and don't forget to smile!

With Regards,

Mr. Abhishekh Dubey 😊

Important Instructions for Holiday Homework

- 1. All the given work must be completed neatly in your notebooks.
- 2. The assigned project is integrated, covering multiple subjects or themes.
- 3. Holiday Homework will be evaluated and assessed as part of your regular homework grades.
- 4. The purpose of this Holiday Homework is to help you revise the topics covered in April and prepare for the upcoming Periodic Test 1 (PT1).
- 5. Make sure to submit all work on time after the vacation till 20/05/2025.

Class 3 Mathematics Holiday Homeworksheet
Chapter 1- What's in a Name
(Knowledge and understanding)

	1. Fill in the b	olank-			
	a. Deba and	Deep were	brothers.	(cowherd/farmer)	
	b. They made	e marks on	the to keep	track of the cows. (wal	1/ground)
2.	True or False:				
	a. Deba and	Deep knew how to	count.	(True/Fa	alse)
	b. Their frien	nd gave them an ide	ea to keep track	of the cows. (True/Fa	alse)
3.	The place in Ind	ia with the shortest	name is:		
	a. Ib	b) Od	c) Both a an	d b d) None of	these
		(Ability	to Compute)		
4.	If Deba and Dee	p had 15 marks on	the wall, how n	nany cows did they hav	e?
	a. 10	b) 15	c) 20	d) 25	
5.	If there are 18 st	udents in the class,	and 6 students h	nave ponytails, how ma	ny
	students do not h	nave ponytails?			
	a. 10	b) 11	c) 12	d) 14	
		(Problem	Solving Ability	7)	
6.	Deba and Deep h	nad 20 cows. They i	made marks on t	he wall and went out fo	r grazing.
	When they return	ned, they struck out	18 marks, but 2	marks were still left or	the wall.
	How many cows	s did not return?			
	a. 1	b) 2	c) 3	d) 4	
7.	Match the follow	ving:			
		a)Tiger	i) 6 let	ters	
		b)Elephant	ii) 8 le	etters	
		c)Monkey	iii) 5 l		
		d)Snake	iv) 7 l	etters	

		a)Sixty-three	i) 8 letters		
		b)Seventy	ii) 10 letters		
		c)Eighty-nine	iii) 7 letters		
		d)Ninety-six	iv) 9 letters		
9. V	What was the idea	a given by Deba and	Deep's friend to kee	p track o	of the cows?
10.	True or False:				
a.	Hemant had 36 o	cows and 23 goats.			(True/False)
b.	The captain of th	ne first team was the	one with the longest	name.	(True/False)
c.	Jojo's number na	me had fewer letters	s than Teji's number	name.	(True/False)
d.	The number nam	ne with the most lette	ers between 1 and 99	is "Nine	ety-nine".(True/False)
11	If Daha and Da		ity to Compute)	ft la como	and 2 montes
			the wall when they le		and 5 marks
\	were left when the a. 20	ey returned, now ma b) 21	ny cows reached hon c) 22 d		
12.		per names for the fol	,) 23	
14.	a. 62	b. 39	c. 71		
13.	u. 02		and 7 students have l	oraids 5	students have
			many students have		
	ouns, and the rest	•	•	open nar	1.
		(Froblei	m Solving Ability)		
14.	Raju had 48 sh	eep and 28 goats. If l	he made marks on the	e wall for	each animal and
1	eft for grazing, h	ow many marks wou	ald be on the wall?		
15.					

8. Match the following:

	Fourteen	8 letters	
	Seventeen	9 letters	
	Thirty	6 letters	
	Fifty-six	7 letters	
17. Teji made	her roll number 43 usi	ng number cards. Jojo made his roll number 1	17
using numbe	er cards. What is the dif	ference between the number of letters in their	r
roll number	names?		
18. Raju had s	some sheep and goats. l	He made marks on the wall for each animal ar	nd
left for grazi	ng. When he returned,	he struck out 72 marks, but 8 marks were stil	ll left
_			
on the wall.	How many animals did	not return?	
on the wall.	How many animals did	not return?	
on the wall.			
on the wall.	PLAC	not return? E VALUE SYSTEM	
1. Fill in the bla	PLAC anks:		
1. Fill in the bla (i) In 5427, 4 is i	PLACIanks: in the place,	E VALUE SYSTEM	
1. Fill in the bla (i) In 5427, 4 is i	PLACIanks: in the place,	E VALUE SYSTEM and 7 is in the place.	
1. Fill in the bla (i) In 5427, 4 is i (ii) In 1832, the p	PLACIanks: in the place, place value of 8 is	E VALUE SYSTEM and 7 is in the place.	
(i) In 5427, 4 is i (ii) In 1832, the particle.	PLACE anks: In the place, place value of 8 is digit in the thousands p	E VALUE SYSTEM and 7 is in the place. , that of 2 is and that of 1 is	
(i) In 5427, 4 is i (ii) In 1832, the j	PLACE anks: In the place, place value of 8 is digit in the thousands place the digit in the place place place place value of 8 is	E VALUE SYSTEM and 7 is in the place. , that of 2 is and that of 1 is place is, and its place value is	
(i) In 5427, 4 is i (ii) In 1832, the j	PLACE anks: In the place, place value of 8 is digit in the thousands place the digit in the place place place place value of 8 is	E VALUE SYSTEM and 7 is in the place. , that of 2 is and that of 1 is blace is, and its place value is blace is, and the place value of 9 i	
(i) In 5427, 4 is it (ii) In 1832, the part (iii) In 7243, the (iv) In 7896, the	PLACE anks: In the place, place value of 8 is digit in the thousands place the digit in the place place place place value of 8 is	E VALUE SYSTEM and 7 is in the place. , that of 2 is and that of 1 is blace is, and its place value is blace is, and the place value of 9 i	
i) In 5427, 4 is i ii) In 1832, the j	PLACE anks: In the place, place value of 8 is digit in the thousands place the digit in the place place place place value of 8 is	E VALUE SYSTEM and 7 is in the place. , that of 2 is and that of 1 is blace is, and its place value is blace is, and the place value of 9 i	

(vi) In 2436, the place value of 2 is, the	nat of 3 is and that of 4 is
(wii) In 2054, the digit in the hundreds along is	and its along valve is
(vii) In 3854, the digit in the hundreds place is	, and its place value is
(viii) In 8917, the digit in the tens place is	, and the place value of 9 is
2. Write the place value of each digit. One has b	een done for you:
(i) 6954:	
Place value of $6 = 6000$	
Place value of $9 = 900$	
Place value of $5 = 50$	
Place value of $4 = 4$	
(ii) 9875	
Place value of 9 =	
Place value of 8 =	
Place value of 7 =	
Place value of 5 =	
(iii) 8763	
Place value of 8 =	
Place value of 7 =	
Place value of 6 =	
Place value of 3 =	
(iv) 7652	
Place value of 7 =	
Place value of 6 =	
Place value of 5 =	
Place value of 2 =	
(v) 5489	
Place value of 5 =	
Place value of 4 = _	
Place value of 8 =	
Place value of 9 =	

4 DIGIT NUMBER-ADDITION

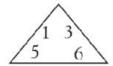
4 DIGIT NUMBER MULTIPLICATION



Logic problems

Read the clues to find the secret number.





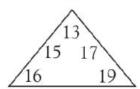
It is in both the rectangle and the circle.

It is not in the triangle. It is greater than 5.

What number is it? 7

/

Read the clues to find the secret number.



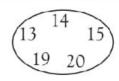


It is not in the square. It is an even number.

It is greater than any number in the triangle.

What number is it?

10	11
16	18
12	13



16		18		19
	20		21	

It is in the square and the circle.

It is greater than 10 and less than 16. It is an odd number.

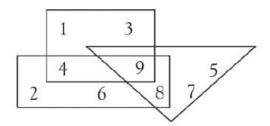
What number is it?

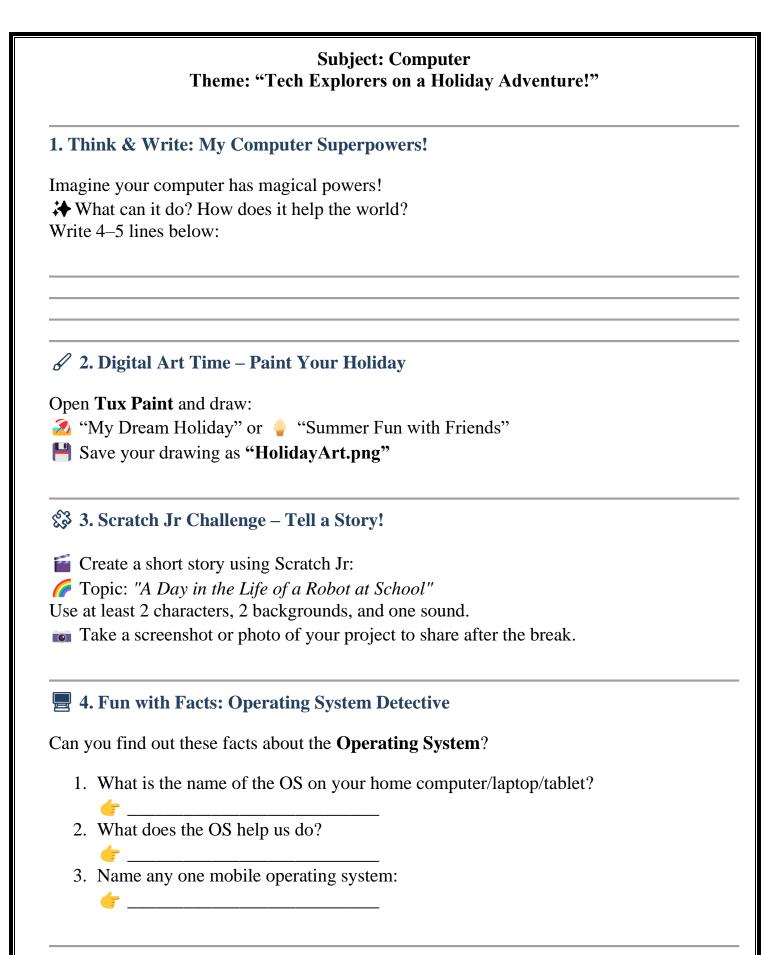
It is in the triangle.

It is not an even number.

It is in the rectangle and the square.

What number is it?





5. Organize & Explore

With help from parents, create a folder named "Class3_SummerTech" Save your Tux Paint drawing, Scratch Jr story screenshot, and a typed note inside it.

6. Tech Treasure Hunt (Offline)

Draw a computer setup and label the following:

- Monitor | CPU | Mouse | Keyboard | Speakers
- Decorate your drawing and color each part differently!

7. Bonus Fun: Be the Teacher!

Teach your sibling or parent:

- How to open Scratch Jr or Tux Paint
- One cool thing you made in it
 - Ask them what they liked the most and write it here:

■ Note to Parents:

Support your child in revisiting what they've learned in class using creativity and storytelling. Encourage screen-time balance and discussions about safe, positive tech use.

ग्रीष्मावकाश गृह कार्य – हिंदी

- 1. पाठ आधारित गतिविधियाँ (प्स्तक: वीणा)
- * किन्हीं दो परिश्रम करने वाले जीवों का चित्र बनाकर उनके बारे में 10-10 वाक्य लिखें -
- * 'सीखो' कविता को याद करें
- * सीखो कविता से आपको क्या क्या सीखने को मिलता है?
- 2. शब्द अभ्यास

(क) विलोम शब्द -

प्रश्न: नीचे दिए गए शब्दों के विलोम शब्द लिखिए:

(उदाहरण: अंधेरा – उजाला)

दिन	गरम	मुलायम	नया	मीठा
सच	हल्का	लेना	ऊपर	दोस्त
कठिन	सच	हंसना	लंबा	शुद्ध

(इसी प्रकार कुल 10 और शब्द)

(ख) स्त्रीलिंग - पुल्लिंग शब्द -

इन शब्दों के लिंग बदलकर लिखें -

राजा	गायक	मामा	लड़की	मालिक
पुत्र	शेरनी	दादी	सेठ	धोबी
बकरी	ऊंट	पिता	शिक्षक	नौकरानी

(इसी प्रकार 10 और शब्द लिखें)

प्रश्न: दिए गए वाक्यांशों के लिए एक शब्द लिखिए:

- 1. जो न मरता हो
- 2. जो सब जगह हो
- 3. जो सबका प्रिय हो
- 4. जो पढ़ा-लिखा हो
- 5. जो समय का पालन करे
- 6. जिसके पास सब विद्याएँ हों
- 7. जो डरता न हो
- 8. जिसे भूख न लगती हो
- 3. अनुच्छेद लेखन

विषय: इनमें से किन्हीं तीन पसंदीदा त्योहारों पर 50 से 60 शब्दों का अनुच्छेद लिखिए। विकल्प:

दिवाली, ईद, रक्षाबंधन, होली, मकर संक्रांति

4. डायरी लेखन

तिथि: 10 मई 2025 से 10 जून 2025 तक प्रत्येक दिन का संक्षिप्त विवरण (3-4 पंक्तियों में) अपनी गतिविधियों के आधार पर लिखिए। आप चाहें तो चित्र भी बना सकते हैं।

5. यात्रा वृतांत

विषय: यदि आप गर्मी की छुट्टियों में कहीं घूमने गए हों, तो उस स्थान का यात्रा वृतांत लिखिए (कम से कम 100 शब्द)।

- 1 कहाँ गए?
- 2 कैसे गए?
- 3 वहाँ आपने क्या देखा और किया?
- 4- आपकी यात्रा से जुड़ा कोई मज़ेदार अनुभव?

PHYSICAL EDUCATION

1. My Sports Diary (1 Week Challenge)

Maintain a daily fitness diary for one week. Write what physical activity you did each day (e.g., yoga, cycling, dancing, running, etc.).

Example Format:

Date	Activity	Duration	How I felt after it
20th April	Skipping Rope	20 mins	Energetic!
21st April	Football Practice	30 mins	Tired but happy

2. Project: Famous Indian Athletes

Choose any 2 Indian sports personalities and write a short paragraph (5-6 lines) on each. Include:

- Their sport
- Achievements
- ❖ Why you admire them
- ❖ Paste or draw their pictures

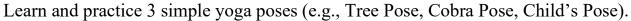
3. Rules & Equipment 🙏



Pick any one sport and write:

- ❖ Name of the sport
- ❖ 3 basic rules
- List of main equipment used
- Draw or paste pictures

4. Stretch & Breathe (Yoga Time) 👃



- ❖ Paste or draw the poses
- ❖ Write one benefit of each pose

5. Quiz Time! (Answer in your notebook)

- Q1. What sport uses a shuttlecock?
- Q2. Name a sport that is played in water.
- Q3. What color card does a football referee show for a serious foul?
- Q4. Which sport is Mary Kom famous for?
- Q5. Name any two indoor games.

SUBJECT - EVS

Holiday Homework Project Title: "Celebrating Togetherness: With Family and Friends at the Mela!"

An EVS Exploration of Relationships and Culture

Instructions for Students:

- Make a colourful file or scrapbook.
- Use drawings, pictures, stickers, or magazine cut-outs to decorate.
- Complete 4 fun activities based on the chapters "My Friends and Family" and "Going to a Mela".
- Write in neat handwriting with headings and borders
- Be as creative and original as possible.

Activity 1: My Family Portrait (Art + EVS)

- Daw or paste pictures of your family members.
- Write 1-2 lines about what makes each one special.
- (Eg: "My grandma tells me bedtime stories", "My sister helps me in homework")

Activity 2: My Best Friend's Passport (Creative Writing)

- Make a small "passport" for your best friend.
- Include:
- Name
- Age
- Hobbies
- A drawing or photo
- "What I like most about my friend"

Activity 3: A Day at the Mela (Story + Drawing)

- Write a short story (5-7 lines) about a fun day at a fair (mela) with your family and friends.
- Also, draw or paste:
- Food you ate
- Games you played
- Things you saw (e.g., Puppet show, Ferris wheel)

Activity 4: Mela Market Map (Map Skill + Observation)

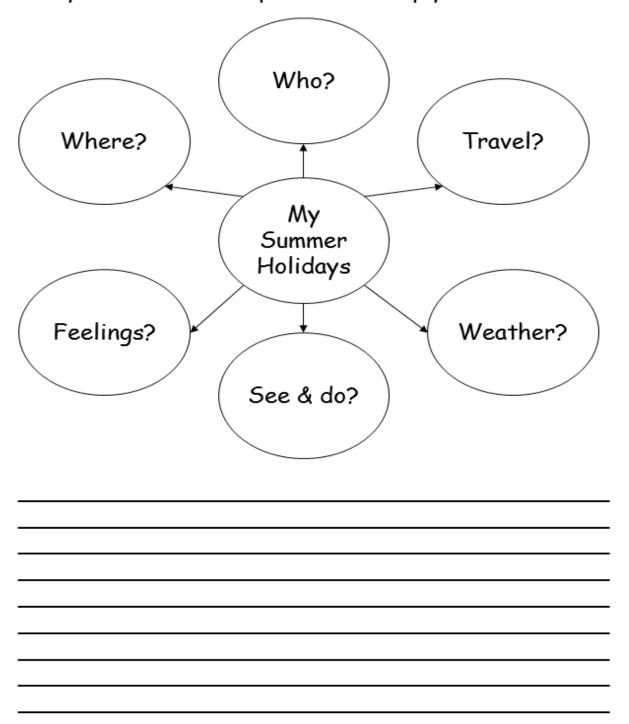
- Draw a simple map of a mela ground.
- Include: Entry gate, Toy shop, Food stall, Game zone, First aid, booth
- Label each place and add tiny drawings or stickers.
- Cover Page Suggestion:
- Decorate with: A title banner: "Celebrating Togetherness"
- Cut-outs of family/friend scenes and mela stalls
- Your name, class, and date

SUBJECT - ENGLISH

My Summer Holiday

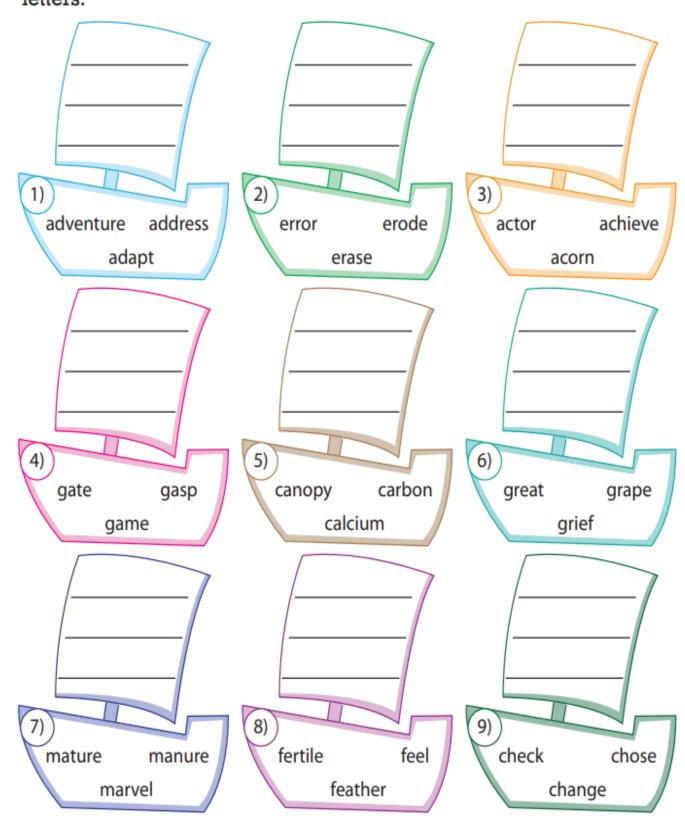


Write about what you did for your summer holidays last year. Use the map below to help you.



ABC Order Based on the First Three Letters

Arrange each set of words in alphabetical order based on the first three letters.











https://english-portal.com.ua/worksheet/summer-vacation-worksheet#topadv

School is 1 Summer is here. The weather is hot and sunny in the summer. My
family and I often 2time at the beach in the summer. My parents 3and listen to music. My sister and I swim, collect shells and build
sandcastles. When the sun is too hot, we sit under the beach 4and drink lemonade. Sometimes we 5a jet ski. It is fun.
In the summer, my friends and I usually play 6 We ride our bikes, play football, fly our kites and eat ice cream.
I often go to the 7in the summer. There are lots to do there. We play tennis, basketball and golf. Sometimes we go canoeing on the lake. I always
8the drama club. Campers usually get up early in the morning for a big breakfast. After breakfast it's time: quizzes, games, films and music. In the evenings, we often go camping. We stay in tents 9the river. We cook food on10
When it is dark outside we gather around the fire, drink tea and tell stories.
Fill in.
1the beach, 2 the summer, 3 listenmusic, 4 sit the beach umbrella, 5 go canoeing the lake, 6 the morning, 7 we stay tents, 8 the evenings.
Summer present simple game https://www.youtube.com/watch?v=00J5Ug3_xiE&t=15s
Watch and write T(true) or F(false) https://www.youtube.com/watch?v=sUfEIgLvqLI

True or false.

The weather in summer is cold and windy.

The family often spends time in the forest.

The boy likes collecting shells.

He often plays with his friends outdoors.

They don't fly their kites.

Camps are boring.

Campers usually get up late in the morning.

When it is dark outside they gather around the fire.

Answer the question.

- 1. What's the weather like in the summer?
- 2. What can you do at the beach?
- 3. What can you do with your friends?
- 4. Do you like camps?
- 5. What can you do at the camp?
- 6. Do you visit your grandparents in the summer? What do you do?

Adjectives

Fill in the blanks with the most suitable adjectives.

happy funny tall fluffy red cold sunny colorful little shiny

The	cat slept on the couch.
She wore a	dress to the party.
The	_ tree swayed in the wind.
My bro	ther loves chocolate ice cream.
The	flowers bloomed in the garden.
We saw a	movie at the theater.
The	balloon floated in the sky.
The	dog wagged its tail.
He drank a	glass of milk.
It was a	day.

Compound Coloring

A compound word is made of two words joined together. examples: sunflower (sun+flower), hillside (hill+side)

Use the color key to color the shapes below.



compound words = green other words = blue

Subject-Integrated Project – Class 3

Theme: *SDG* 6 – *Clean Water and Sanitation*

Title: "Every Drop Counts!"

Objective:

To help students understand the importance of clean water, ways to save it, and how hygiene and sanitation affect our health and the environment.

Subjects & Integration:

1. EVS (Environmental Studies):

- Learn about sources of water (rivers, lakes, rain).
- > Understand how water is used at home and school.
- ➤ Identify ways to save water.
- Make a poster titled "Save Water, Save Life".

2. **English:**

- ➤ Write 5–6 sentences on "Why Water is Precious".
- Learn and recite a water-themed poem (e.g., "Water, Water Everywhere...").

3. **Math:**

- Collect data on water usage at home for 3 days (bathing, brushing, washing).
- > Make a Table how you use the water.

4. Art & Craft:

> Draw or paint scenes of clean vs. polluted water sources.





